NJQL 830552		QA: SS
10 August 2013	Initial	

Journal of Quantitative Linguistics, 2013 http://dx.doi.org/10.1080/09296174.2013.830552

# Vocabulary Richness Measure in Genres\*

Miroslav Kubát<sup>1</sup> and Jiří Milička<sup>1,2</sup>

<sup>1</sup>Department of General Linguistics, Palacký University, Olomouc, Czech Republic; <sup>2</sup>Institute of Comparative Linguistics, Charles University, Prague, Czech Republic

### ABSTRACT

This article deals with the one of the oldest and most traditional fields in quantitative linguistics, the concept of vocabulary richness. Although there are several methods for vocabulary richness measurement, all of them are influenced by text size. Therefore, the authors propose a new way of vocabulary richness measurement without any text length dependence. In the second part of the article, the new method is used for a genre analysis in texts written by the Czech writer Karel Čapek. Furthermore, differences between authors and between languages are studied with this method.

# 1. INTRODUCTION

Vocabulary richness measurement is one of the oldest and most traditional fields in quantitative linguistics. The concept of vocabulary richness measurement is based on the fact that each person uses a specific individual vocabulary. Linguists use the concept of vocabulary richness mostly in authorship and genre analysis. One of the oldest and easiest ways of vocabulary richness measure is the type-token ratio (TTR). The TTR index is based on the simple ratio between the number of types and tokens in a text. The resulting value shows how much the vocabulary varies (the more vocabulary variation in a text, the higher the TTR).

The stumbling block of TTR and all indices based on word frequency is the fact that there is a dependence on text size. Although many attempts to reduce this problem were proposed, no one was fully successful (most

10

15

5

Routledge

25

<sup>\*</sup>Address correspondence to: Jiří Milička, Institute of Comparative Linguistics, Charles University, Prague, Czech Republic for Department of General Linguistics, Palack University, Olomouc, Czech Republic. Email: milicka@centrum.cz

NJQL 830552	<b>*</b> • • • •	QA: SS
10 August 2013	Initial	

#### M. KUBÁT & J. MILIČKA

notable in recent years R<sub>1</sub> and Lambda structures proposed by Popescu et al., 2009, 2011). Another disadvantage of indices measuring vocabulary richness is the fact that the result is mostly only one figure, which can be misleading. One of the most comprehensive books giving an overview in this field is *Word Frequency Studies* (Popescu et al., 2009). Given that all
proposed formulas failed, it is necessary to find a new solution.

Since vocabulary richness is mostly used in stylometry, we analysed genres in texts written by the Czech author Karel Čapek. We used a corpus consisting of texts written by only one author to avoid a bias caused by different authors' styles. The main aim of the analysis is to discover whether we can distinguish genres using this feature. We follow up the work of Marie Těšitelová who established the usage of statistical methods in Czech linguistics and brought several studies in this field (e.g. Těšitelová, 1974, 1987).

This research has two aims. The first one is to propose a new way of vocabulary richness measure without any text size dependence. The second one is to discover whether vocabulary richness is an advisable criterion for genre attribution.

# 2. DEFINITIONS

25

30

35

# 2.1 Moving Average Type-Token Ratio (MATTR)

Considering the dependence between the text length and plain type-token ratio, Moving Average Type-Token Ratio (MATTR) was proposed by Covington and McFall (2010, pp. 96–97). The definition is as follows (freely quoted):

Consider a text consisting of words  $w_1$  to  $w_n$  and a number L arbitrarily chosen where L < N, where N denotes the length of the given text in terms of running words.

For each *i*;  $i \in \mathbb{N}$ , i < N-L, iterate following two steps:

- (1) Select the text passage  $w_i$  to  $w_{i+L}$ .
  - (2) Count the number of types  $(V_i)$  in the passage.

The average type token ration MATTR(L) is defined as:

$$MATTR(L) = \frac{\sum_{i=1}^{N-L} V_i}{L(N-L)}.$$

2

20

NJQL 830552	<b>T</b> 1.1 1	QA: SS
10 August 2013	Initial	

The main disadvantage of the MATTR is that it produces only one figure (e.g. the novel *Krakatit* written by Karel Čapek has MATTR(100) = 0.78), which may result in misleading interpretations when comparing the measure of one text with another one.

The idea of a moving window is not new; it is implemented in the software *WordSmith* (Scott, 2013) as the standardized type-token ratio (STTR) where the average TTR is based on consecutive word chunks of a text; STTR is based on non-overlapping windows whereas MATTR uses smoothly moving window.

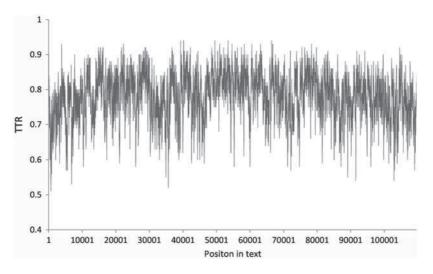
## 2.2 Moving Window Type-Token Ratio (MWTTR)

Moving Window Type-Token Ratio can be defined as the series of  $V_i$  (or by another words, each  $V_i$  is mapped to its *i*). An example follows:

The MWTTR has been proposed by Köhler and Galle (1993) (although not called MWTTR) and it was used also by Covington and McFall (2010, p. 98) (albeit not defined nor called MWTTR).

# 2.3 Moving Window Type-Token Ratio Distribution (MWTTRD)

The MWTTR is suitable to study changes of the TTR value within one text, but is not appropriate to study the TTR of the text as a whole. Thus we propose Moving Window Type-Token Ratio Distribution – the distribution



AQ1 Fig. 1. Results of MWTTR(100) in the novel Krakatit.

3

15

5



NJQL 830552		QA: SS
10 August 2013	Initial	

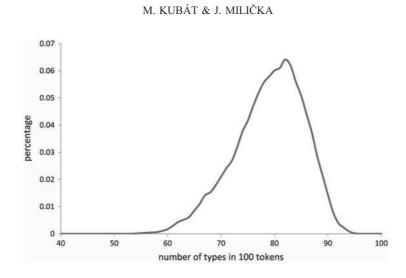


Fig. 2. Results MWTTRD(100) in the novel Krakatit.

of MWTTR values. By terms of the previous subsections: to each  $a_j; j \in N, j \leq L$  map the number of the iterations in which  $V_i = j$ . The usage of the method is illustrated in the following chart:

In Figures 1 and 2 can be seen that MWTTR focuses on a development

in a text whereas our measurement considers a text as a whole. The method was implemented in the MaWaTaTaRaD freeware.<sup>1</sup>

# 3. METHODOLOGY

The word-forms are used as units for all calculations in this research. Thus, no text was lemmatized. The main reason for this decision lies in the fact that there is not general consensus how to lemmatize text and the word-form segmentation is thus less ambiguous. Moreover, this method allows comparing results obtained from analyses in different languages.

The cornerstone of every quantitative analysis is an appropriate sample. Given that we aim to discover possible differences between genres, the sample contains texts written by only one author. This method secures results from negative influence of different authors' styles. We chose texts written by the Czech author Karel Čapek who wrote many texts in several

10

4

20

<sup>&</sup>lt;sup>1</sup>Available on http://www.milicka.cz/mawatatarad. MATTR and MWTTR are also included in the software.

NJQL 830552		QA: SS
10 August 2013	Initial	

genres. We matched up his texts with seven genres (travel book, novel, short story, children's literature, correspondence, scientific text, poem).

MWTTRD(100) was computed for the mentioned texts and the results were compared. In this research, we chose L = 100 for all calculations.

# 4. RESULTS

The resulting values of each genre can be seen in Figure 3.

Although the curves seem to be very similar, we must discover the differences between the curves in a more proper way. We decided to use the so-called  $x^2$  discrepancy coefficient (*C*) (see Mačutek & Wimmer, 2013) which is usually used for the measurement of goodness of fit. We consider value C = 0.05 to be a limit for the decision whether two distributions are similar or not (the lower C, the more similar distributions are). The results of the discrepancy coefficient can be seen in Table 1.

Considering the results in Table 1, we can say that TTR is not a very suitable tool for distinguishing differences between genres. Nevertheless, we discovered the extraordinary position of children's literature between genres. This genre differs from four of six other ones. We assume that this fact is caused by the need for a limited vocabulary due to readability for children.

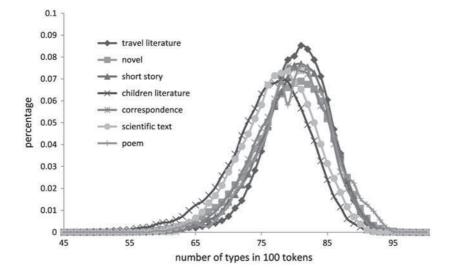


Fig. 3. TTR in genres.

10

15

ſ	NJQL 830552		QA: SS
	10 August 2013	Initial	

## M. KUBÁT & J. MILIČKA

Table 1. Results of the discrepancy coefficient in genres (values  $C \ge 0.05$  are highlighted AQ2\_ in bold).

	travel book	novel	short story	children's literature	correspondence	scientific text	poem
travel book	x						
novel	0.013	x					
short story	0.006	0.004	x				
children's literature	0.128	0.035	0.071	х			
correspondence	0.017	0.002	0.004	0.074	x		
scientific text	0.076	0.018	0.039	0.020	0.027	x	
poem	0.005	0.001	0.001	0.051	0.009	0.029	x

5 Although one can expect also an extraordinary position of poems, the results reject such expectations.

Since vocabulary richness seems to be not very powerful for genre analysis, one can ask whether we can use the measurement for authorship attribution. Therefore, we compared eight Czech authors (namely Čapek, Jirásek, Čelakovský, Havlíček, Erben, Březina, Čech, Vančura) using the same method. The corpora consist of more than 60 books. The curves of the TTR distributions can be seen in Figure 4.

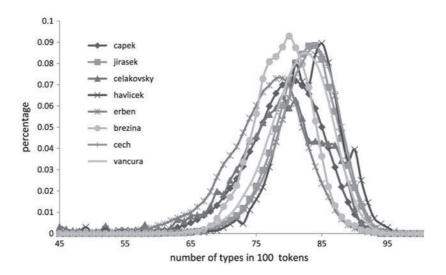


Fig. 4. TTR in authorship.

NJQL 830552		QA: SS
10 August 2013	Initial	

Table 2. Results of the discrepancy coefficient in authorship (values  $C \ge 0.05$  are AQ3, highlighted in bold).

	capek	jirasek	celakovsky	havlicek	erben	brezina	cech	vancura
capek	x						5	
jirasek	0.044	x						
celakovsky	0.009	0.073	x					
havlicek	0.006	0.016	0.119	x				0
erben	0.030	0.243	0.037	0.095	x			
brezina	0.005	0.068	0.092	0.156	0.038	x		
cech	0.043	0.004	0.080	0.009	0.265	0.110	x	Č
vancura	0.044	0.004	0.030	0.013	0.126	0.012	0.009	x

At first sight, the differences between the authors in Figure 4 seem to be greater than between the genres in Figure 3. The results of the discrepancy coefficient are shown in Table 2.

According to the discrepancy coefficient values in Table 2, it is evident that vocabulary richness is a quite appropriate feature for authorship analysis. For a better clarity, Figure 5 shows a network where the authors with similar MWTTRD are connected.

Based on the results in Table 2 and Figure 5, we can state that three authors (Čelakovský, Erben, Březina) have an extraordinary position between the eight analysed writers. Březina's poetry belongs to symbolism, his writing is full of metaphors, philosophical and scientific terms. Therefore, his poems aimed to a small circle of intellectual readers. In contrast to Březina, Čelakovský and Erben wrote folk poetry based on oral texts. The style of these texts is simple and is connected to less vocabulary richness.

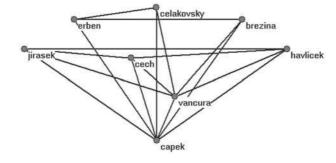


Fig. 5. The network in which the authors with similar MWTTRD are connected.

5

10

15

NJQL 830552		QA: SS
10 August 2013	Initial	

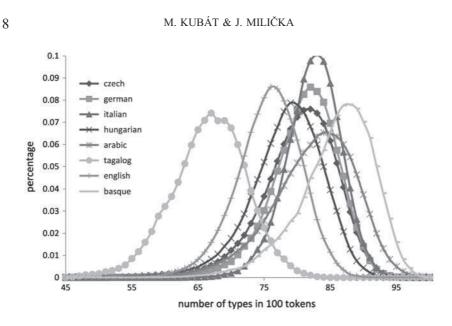


Fig. 6. TTR in languages.

Table 3. Results of the discrepancy coefficient in languages (values  $C \ge 0.05$  are highlighted in bold).

	czech	german	italian	hungarian	arabic	tagalog	english	basque
czech	x							
german	0.004	x						() — — — — — — — — — — — — — — — — — — —
italian	0.023	0.026	х					
hungarian	0.019	0.066	0.154	x				
arabic	0.057	0.038	0.057	0.104	x			]
tagalog	0.336	0.678	0.821	0.485	0.472	x		
english	0.119	0.263	0.386	0.091	0.277	0.359	x	
basque	0.154	0.218	0.197	0.369	0.050	0.826	0.570	х

Although one can expect the extraordinary position of these writers, it is quite surprising that Březina does not differ from Erben. Considering the aforementioned short literary background, we can state that TTR measurement is a more or less suitable method for authorship analysis.

Since we applied the new method of vocabulary richness measure to genre and authorship analysis, it is logical to ask whether the measurement can be used for distinguishing languages. Therefore, we created a corpus consisting of eight languages with different typology (namely Czech,

NJQL 830552		QA: SS
10 August 2013	Initial	

German, Italian, Hungarian, Arabic, Tagalog, English and Basque). To obtain comparable results, each language is represented by 10 long prosaic texts. The results are displayed in Figure 6.

The results of the discrepancy coefficient can be seen in Table 3:

The discrepancy coefficient values in Table 3 are high, when comparing to the previous ones. The languages are similar only in five of 28 cases. It is interesting that in Figure 6 distances between languages seem to be correlated with geographical location rather than with the typological differences. Given that this research is not primarily aimed to language analysis, we will not deal with this issue in detail. Nevertheless, it could be a remarkable observation for future language researches. In our context, it is primarily important that we can consider MWTTRD to be a very powerful tool for language analysis.

# 5. CONCLUSION AND DISCUSSION

This work consists of two main parts, the first one is the new method of vocabulary richness measurement, the second one is genre analysis based on the proposed method.

We proposed this new method of vocabulary measurement (Moving Window Type-Token Ratio Distribution; MWTTRD) which is independent on text length. In contrast to other methods, we consider the entire distribution in the measurement. Therefore our method can be used for the analysis of texts with different lengths and the results are not limited by only one resulting value.

The research also brought several important observations. Vocabulary richness measurement seems to be a not very efficient tool for genre analysis. We discovered that only one genre (children's literature) has an extraordinary position. This genre differs from four of six other ones. On the other hand, we analysed only texts written by one Czech author, therefore it is necessary to analyse more texts from other authors and languages. According to our results in authorship analysis, we consider vocabulary richness to be a matter of authorship rather than genre. However, the best results were obtained in language analysis where almost all languages were mutually different.

Finally, it must be said that this work is just a first attempt to discover whether vocabulary richness is a suitable feature for genre analysis. 25

20

30

35

5

9

10

NJQL 830552		QA: SS
10 August 2013	Initial	

M. KUBÁT & J. MILIČKA

5 Therefore, it is necessary to analyse more texts to support or reject our preliminary claims.

# ACKNOWLEDGEMENTS

We would like to thank Reinhard Köhler for helpful comments and suggestions. We are also grateful to Ján Mačutek for his help with statistics. This work was supported by the project Lingvistická a lexikostatistická analýza ve spolupráci lingvistiky, matematiky, biologie a psychologie, grant no. CZ.1.07/2.3.00/20.0161, which is financed by the European Social Fund and the National Budget of the Czech Republic.

# REFERENCES

- Altmann, G., & Wimmer, G. (1999). Review article: On vocabulary richness. *Journal of Quantitative Linguistics*, 6(2), 1–9.
  - Čech, R. (2011). Frequency structure of New Year's presidential speeches in Czech. The authorship analysis. In E. Kelih, V. Livickij, & Y. Matskulyak(Eds), *Issues in Quantitative Linguistics 2* (pp. 82–94). Lüdenscheid: RAM-Verlag.
- Covington, M. A., & McFall, J. D. (2008). *The Moving-Average Type-Token Ratio*Presented as a poster at the Annual Meeting of the Linguistic Society of America.
- Covington, M. A., & McFall, J. D. (2010). Cutting the Gordian knot: The moving-average type-token ratio (MATTR). *Journal of Quantitative Linguistics*, *17*(2), 94–100.
  - García, A. M., & Martín, J. C. (2005). The validity of lemma-based lexical richness in authorship attribution: A proposal for the Old English Gospels. *ICAME Journal, 29*, 115–130.
  - Hoover, D. L. (2003). Another Perspective on Vocabulary Richness. *Computers and the Humanities*, 37, 151–178.
  - Jamak, A., Savatić, A., & Can, M. (2012). Principal component analysis for authorship attribution. *Business Systems Research*, 3(2), 49–56.
- Köhler, R., & Galle, M. (1993). Dynamic aspects of text characteristics. In L. Hřebíček& G. Altmann (Eds), *Quantitative Text Analysis* (pp. 46–53). Trier: Wissenschaftlicher Verlag Trier.

Mačutek, J., & Wimmer, G. (2013). Evaluating goodness-of-fit of discrete distribution models in quantitative linguistics. *Journal of Quantitative Linguistics*, 20(3), 227–240.

- 35 Mikros, G. K., & Argiri, E. K. (2007). Investigating topic influence in authorship attribution. In B. Stein, M. Koppel, & E. Stamatatos (Eds), *Proceedings of the SIGIR* 2007 International Workshop on Plagiarism Analysis, Authorship Identification, and Near-Duplicate Detection, 276 (pp. 29–35). Amsterdam, Netherlands: CEUR. Milicka, J. (2013). MaWaTaTaRaD. Prague (Software).
- Mistrík, J. (1969). Frekvencia slov v slovenčině. Bratislava: Slovenská akadémia vied. Mistrík, J. (1985). Frekvencia tvarov a konštrukcií v slovenčině. Bratislava: Veda. Mistrík, J. (1989). Štylistika. Bratislava: SPN.
  Peng, R. D., & Hengartner, N. W. (2002). Quantitative analysis of literary styles. The American Statistician, 56(3), 175–185.

25

30

20

10

15

NJQL 830552	<b>*</b> • • • •	QA: SS
10 August 2013	Initial	

Popescu, I. -I., Mačutek, J., & Altmann, G. (2009). Word Frequency Studies. Berlin/New

11

York: Mouton de Gruyter.	
Popescu, II., & Altmann, G. (2006). Some aspects of word frequencies. Glotometrics, 13,	
23–46.	
Popescu, II., Mačutek, J., & Altmann, G. (2009). Aspects of Word Frequencies. Lüdensc-	
heid: RAM-Verlag.	10
Popescu, II., Altmann, G., & Čech, R. (2011). The Lambda-structure of Texts. Lüdensc-	
heid: RAM-Verlag.	
Rohangiz, M. D. (2007). Authorship attribution and statistical text analysis. Metodološki	
zvezki, 4(2), 149–163.	
Scott, M. (2013). WordSmith Tools. Liverpool: Lexical Analysis Software.	15
Stamatatos, E. (2009). A survey of modern authorship attribution methods. Journal of the	
American Society for Information Science and Technology, 60(3), 538–556.	
Stamatatos, E., Fakotakis, N., & Kokkinakis, G. (2001). Automatic text categorization in	
terms of genre and author. <i>Computational Linguistics</i> , 26(4), 471–495.	
Těšitelová, M. (1974). Otázky lexikální statistiky. Praha: Academia.	20
Těšitelová, M. (1987). Kvantitativní lingvistika. Praha: SPN.	
Těšitelová, M., Confortiová, H., Králík, J., Nebeská, I., & Uhlířová, L. (1987). O češtině v	
číslech. Praha: Academia.	
Wimmer, G. (2005). The type-token relation. In R. Köhler, G. Altmann, & R.G. Piotrowski	

- (Eds), Quantitative Linguistics. An International Handbook (pp. 361–368). Berlin: de 25 Gruyter. Wimmer, G., Altmann, G., Hřebíček, L., Ondrejovič, S., & Wimmerová, Soňa (2003). Úvod
- do analýzy textov. Bratislava: Veda.